Hearing Evaluation: Conditioned Play Audiometry







Ana Caballero, M.D., Au.D.

Utah State University, Logan UT

November 15, 2017



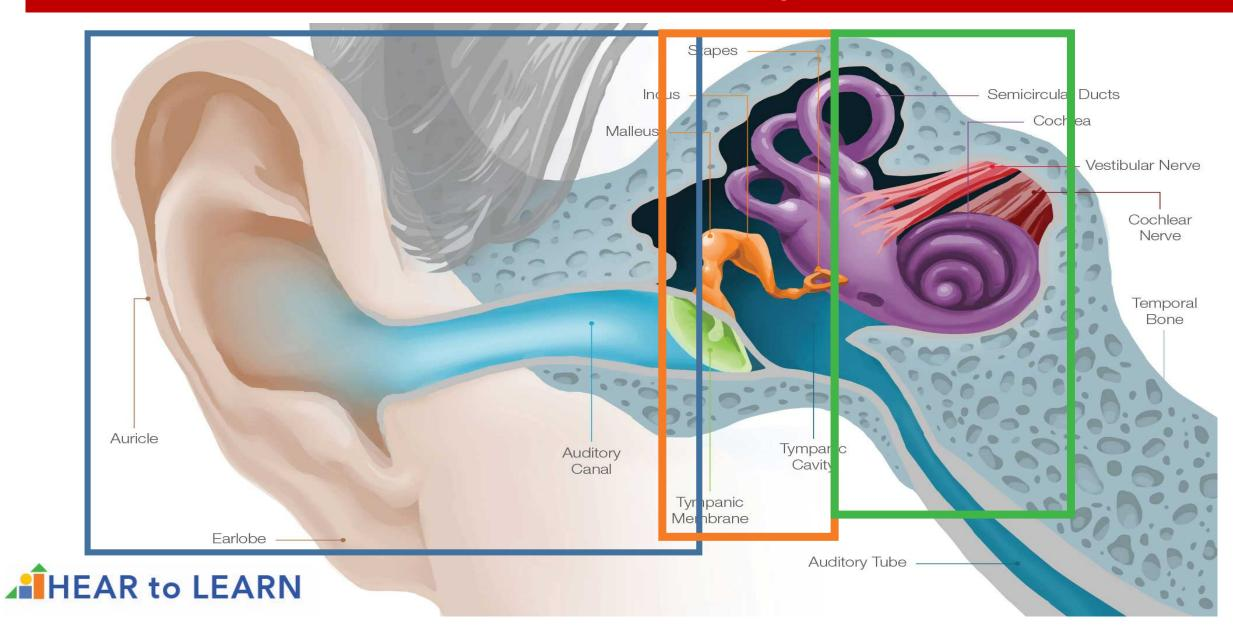




- I. Understand the different types of hearing tests
- 2. Recognize the importance of monitoring hearing
- 3. Discuss what parents should expect from hearing assessments
- 4. Understand the important role that parents play during hearing testing as test assistants
- 5. Learn different activities that can help to prepare the child for the hearing test



Ear Anatomy



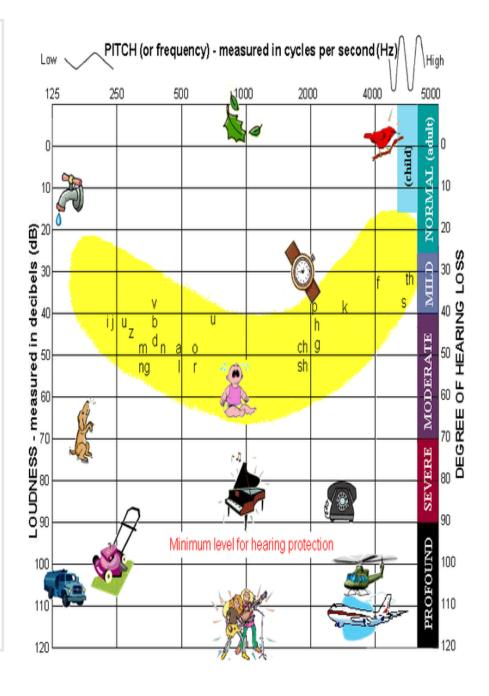
Monitoring Hearing

Is monitoring hearing important?



Monitoring Hearing

- I. Hearing sensitivity for both ears (ear specific)
- 2. Results from as many frequencies possible (at least 500Hz, 1000Hz, 2000Hz, and 4000Hz)



Types of hearing test based on age

0-6 months old

✓ Otoscopy +Tympanometry + OAE + ABR

6-24 months old

✓ Otoscopy + Tympanometry + VRA

24-60 months old

✓ Otoscopy +Tympanometry + CPA

> 60 months old

✓ Otoscopy + Tympanometry + Standard Audiometry



Types of hearing tests

Otoscopy



Tympanometry



Otoacoustic Emissions (OAE)



Auditory Brain Response (ABR)



Visual Reinforcement Audiometry



Conditioned Play Audiometry



Audiometry







Hearing Evaluation: Conditioned Play Audiometry





Conditioned Play Audiometry - CPA

Goal: to assess the lowest volume levels of sound a child can hear

Age: 24-60 months old
Based on child's developmental age

The Better Hearing Institute,
The Infant Hearing Guide,
www.jtc.org

Method:

- Sound is presented to the child through sound field speakers, headphones, or insert earphones
- Child holds a toy up to his ear and participates in a motor task when a sound is presented and heard (e.g., "Listen-and-drop task": dropping a toy in a bucket, etc.)
- Other Games include: bucket, rings, cubes, puzzles.
 - Having a variety of interesting toys will increase the probability of keeping the child's attention long enough to get the information needed for testing.

Duration: 45minutes (or multiple appointments)

Test Assistant Role - CPA



- ☐ Model & teach child how test works
- Minimize distractions
- ☐ Give the toy to the child



Child's Positioning during the CPA





Sitting on a high-chair by himself

Training a Child for Play Audiometry

- I) Help the child to get ready to hear the sound
- 2) Teach the child to respond ONLY when he hears the sound

At home, parents can use a cell phone to present sounds similar to the ones used at the Audiology clinic.







What should parents expect?

When children are very young, sometimes testing will need to be completed in multiple appointments (a single visit may not be enough to make a final diagnosis)

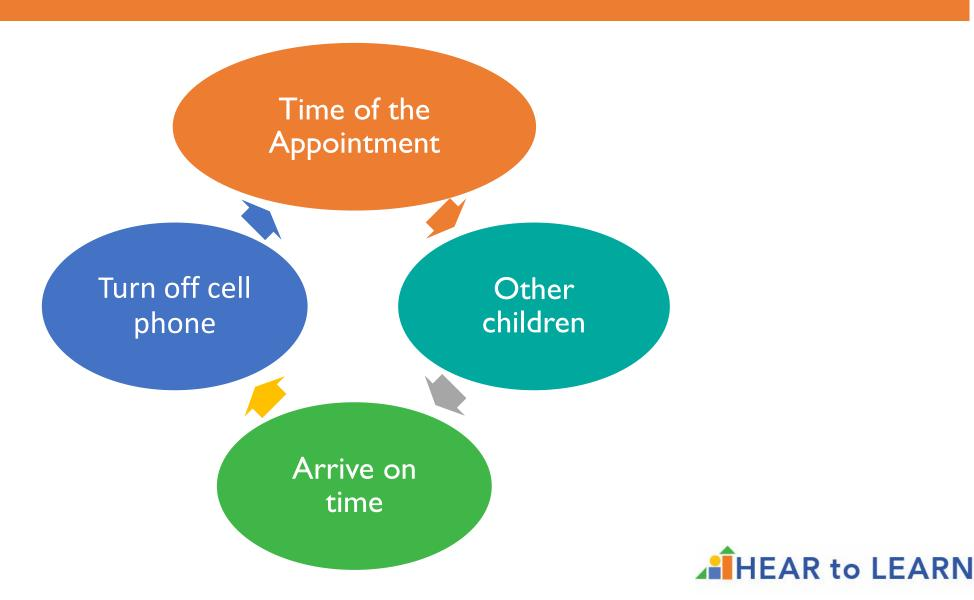
Frequent visits to the audiologist are needed to:

- Determine the type, degree, and configuration of hearing loss
- > Completely assess both ears individually
- Monitor possible changes in hearing






Recommendations to Parents



Videos to practice at home



Conditioned Play Audiometry







Games/Activities to practice at home

Video: Conditioned Play Audiometry - CPA



TUTORIALS

Home | About | Ask an Expert | Contact Us

Test Assistant: Play Audiometry





En Español

Communities

Tutorials

▲ Materials



a f

Resources

- ☐MEDEL: How hearing works? https://youtu.be/fllAxGsVIq0
- □ Conditioned Play Audiometry Practice at Home: https://youtu.be/FOwFuMcFhfE
- www.heartolearn.org
 - ☐ Test Assistant Play Audiometry:
 - http://heartolearn.org/tutorials/hearing-loss-management/test-assistant-play-audiometry.html
 - ☐ Future webinars: http://heartolearn.org/communities/learning-together.html



For questions or to request materials, please visit our website:





Resources for Parents and Professionals














Tutorials

Materials









Contact Us



National Center for Hearing Assessment and Management 2620 Old Main Hill, Logan, Utah 84322

